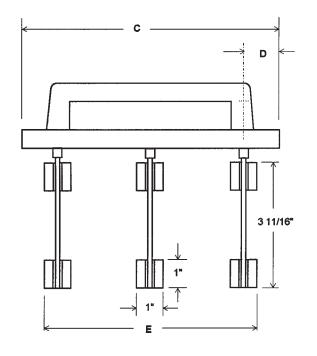
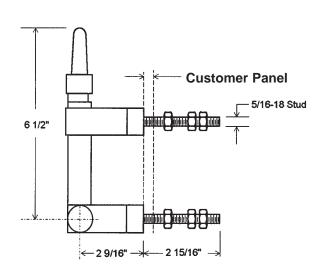
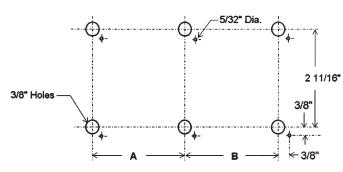
TYPE B - Single Throw - Back Connected: 30 and 60 Amp

Shown as Basic Switch. For options, download Info/Opt.pdf







Panel Drilling

NOTE: Parts bright dipped, insulation red polyglass

30 and 60 AMP — 600 VDC / VAC OR LESS

POLES	A	В	С	D	E
Single	<u> </u>	_	4	2	1
Two	2%	_	51/4	1 ¾6	3%
Three	27/8	27/8	51/4	_	6¾