

Inclinometers

Inclinometer **MEMS / capacitive**

IN88, 1- and 2-dimensional

SAE J1939



The inclinometers of the IN88 series allow measuring 2-dimensional inclinations in the range of ±85° or 1-dimensional inclinations up to 360°.

With their high robustness, their protection level up to max. IP69k and their wide temperature range from -40°C to +85°C, these devices are ideally suitable for outdoor use - e.g. for mobile automation applications.







E1 c UL us RoHS SAE J1939











Shock / vibration Reverse polarity

Redundancy

Temperature

Robust

- High protection rating IP67 and IP69k in one device.
- · Highest robustness thanks to metal housing.
- Stable accuracy over the whole temperature range from -40°C up to +85°C.
- · Non long-term drift thanks to sensor array technique.

Versatile

- · Parameterizable filter.
- · Measuring direction 1- or 2-dimensional.
- With 1 x M12 connector or 2 x M12-connector.
- · Stacked installation possible for redundancy.

Order code 8.1N	88 .	XX	3 ´	1 .	1	2	X
-----------------	------	----	-----	-----	---	---	---

- Measuring direction
- 1 = 1-dimensional 2 = 2-dimensional
- Measuring range
- $6 = \pm 85^{\circ 1}$ $7 = 0^{\circ} \dots 360^{\circ 2)}$
- Interface = SAE J1939
- d Power supply 2 = 10 ... 30 V DC
- Type of connection 1 = 1 x M12 connector, 5-pin
- $3 = 2 \times M12$ connector, 5-pin

Connection technology		Order no.
Cordset, pre-assembled	M12 female connector with coupling nut for Bus in, 5-pin 5 m [16.40'] PVC cable	05.00.6091.A211.005M
	M12 male connector with external thread for Bus out, 5-pin 5 m [16.40'] PVC cable	05.00.6091.A411.005M
Connector, self-assembly (straight)	M12 female connector with coupling nut for Bus in, 5-pin M12 male connector with external thread for Bus out, 5-pin	05.B-8151-0/9 05.BS-8151-0/9

Further accessories can be found in the accessories section or in the accessories area of our website at: www.kuebler.com/accessories Additional connectors can be found in the connection technology section or in the connection technology area of our website at: www.kuebler.com/connection_technology

¹⁾ Can only be ordered in conjunction with measuring direction 2-dimensional.

²⁾ Can only be ordered in conjunction with measuring direction 1-dimensional.



Inclinometers

Inclinometer		
MEMS / capacitive	IN88, 1- and 2-dimensional	SAE J1939

Technical data

Canaral alastriasis	horootoriotico					
General electrical of	maracteristics					
Power supply		10 30 V DC				
Current consumption (n	o load)	max. 70 mA				
Reverse polarity protection of the power supply		yes				
Measuring axes		1 or 2				
Measuring range 1-dimensional 2-dimensional		360°, no limit stop ±85°				
Resolution		0.01°				
Accuracy at 25°C 1) 1-dimensional 2-dimensional		typ. ±0.2° typ. ±0.4°				
Repeat accuracy		±0.2°				
Transverse sensitivity ²)	typ. ±0.3°				
Temperature coefficien	t	typ. ±0.006°/K				
Sampling rate		50 Hz (20 ms)				
Limit frequency with Butterworth filter factory setting		0.1 10 Hz, 8th order typ. 10 Hz				
CE compliant acc. to		EMC guideline 2014/30/EU RoHS guideline 2011/65/EU				
UL approval ³⁾		file 224618				
E1 type-approval		10R-058255				

ЕМС		
Relevant standards	EN 61326-1	Electrical equipment for measurement, control and laboratory use
	EN 61000-6-2	Immunity for industrial environments
EN 55011 Klasse B	, EN 61000-6-3	Emitted interferences for residential environments
	EN ISO 14982	Agricultural and forestry machinery, electromagnetic compatibility, test methods and acceptance criteria
EN	13309:2010-07	Construction machinery - Electro- magnetic compatibility of machines with internal power supply

Mechanical characteristics						
Connection CAN 1 x M12 connector 2 x M12 connector		5-pin, male connector 5-pin, male connector / 5-pin, female connector				
Weight		approx. 185 g [6.53 oz]				
Protection acc. to EN 60529		IP67 / IP69k ³⁾				
Working temperatu	re range	-40°C +85°C [-40°F +185°F]				
Material	housing	aluminum				
Shock resistance		1000 m/s ² , 6 ms				
Vibration resistance		100 m/s², 10 2000 Hz				
Dimensions		80 x 60 x 23 mm [3.15 x 2.36 x 0.91"]				

Interface characteristics SAE J1939					
Interface	CAN high-speed acc. to ISO 11898, CAN specification 2.0 B				
Baud rate	250 kbit/s, switchable by software to 500 kbit/s				
Node address	software configurable				
Termination switchable	software configurable				

General information concerning SAE J1939

The protocol J1939 originates from the international Society of Automotive Engineers (SAE) and operates on the physical layer with high speed CAN as per ISO11898. The application emphasis lies in the area of the power train and chassis of commercial vehicles. It serves to transfer diagnostic data (for example, motor speed, position, temperature) and control information. The inclinometers IN88 support the total functionality of J1939.

This protocol is a multimaster system with decentralized network management that does not involve channel-based communication.

It supports up to 254 logic nodes and 30 physical control devices per segment. The information is described as parameters (signals) and combined on 4 memory pages (data pages) into parameter groups (PGs). Each parameter group can be identified via a unique number, the parameter group number (PGN). Independently of this, each signal is assigned a unique SPN (suspect parameter number).

The major part of the communication occurs cyclically and can be received by all control devices without the explicit request for data (Broadcast). Furthermore the parameter groups are optimized to a length of 8 data bytes. This enables very efficient utilization of the CAN protocol. If greater amounts of data need to be transferred, then transport protocols (TP) can be used: BAM (broadcast announce message) and CMDT (connection mode data transfer). With BAM TP the transfer of data occurs as a broadcast.

Inclinometer implementation SAE J1939

- PGNs that are adaptable to the customer's application.
- · Resolution of address conflicts -> Address Claiming (ACL).
- Continuous checking whether control addresses have been assigned twice within a network.
- · Change of control device addresses during run-time.
- Unique identification of a control device with the help of a name that is unique worldwide. This name serves to identify the functionality of a control device in the network.
- Predefined PGs for position, speed and alarm.
- 250 kbit/s, 29 bit identifier.
- Watchdog controlled device.

A two-color LED signals the operating and fault status of the SAE J1939 protocol, as well as the status of the internal diagnostics.

¹⁾ Over the whole temperature and \max , measuring range

¹⁻dimensional $\leq \pm 0.4^{\circ}$; 2-dimensional $\leq \pm 1^{\circ}$. 2) Only for 2-dimensional measuring direction.

The IP protection class is not UL-tested. Verified by Kübler.

A full description of the technical data can be found in the relevant product manual



Inclinometers

Inclinometer		
MEMS / capacitive	IN88, 1- and 2-dimensional	SAE J1939

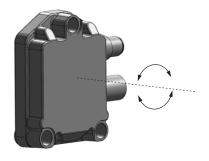
Terminal assignment

Interface	Type of connection	1 x M12 connec	tor, 5-pin					
				Bus IN				2
3	1	Signal:	+V	0 V	CAN_GND	CAN_H	CAN_L	
		Pin:	2	3	1	4	5	•
				-				
Interface	Type of connection	2 x M12 connec	nnector, 5-pin					
			Bus OUT				2	

Interface	Type of connection	2 x M12 connec	tor, 5-pin					
					Bus OUT			2
		Signal:	+V	0 V	CAN_GND	CAN_H	CAN_L	$\left(\bigcirc \bigcirc \bigcirc \bigcirc \bigcirc \right)$
3	2	Pin:	2	3	1	4	5	4
3	3 3				Bus IN			2
		Signal:	+V	0 V	CAN_GND	CAN_H	CAN_L	
		Pin:	2	3	1	4	5	4

Direction of inclination

1-dimensional



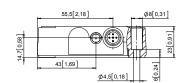
2-dimensional

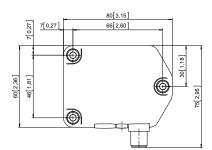


Dimensions

Dimensions in mm [inch]

1 x M12 connector 5-pin, male contacts





1 x M12 connector 5-pin, male contacts 1 x M12 connector 5-pin, female contacts

